

# **Introducing Regent**







#### **Regent Family**













Regent High Back chair speaks of power, sophistication and elegance









Regent Mid Back chair amplifies the status of its user adding a unique distinction to the surroundings









Regent Visitor chair perfectly complements the décor. Enhancing the grace and elegance of its surroundings.

## Key USPs



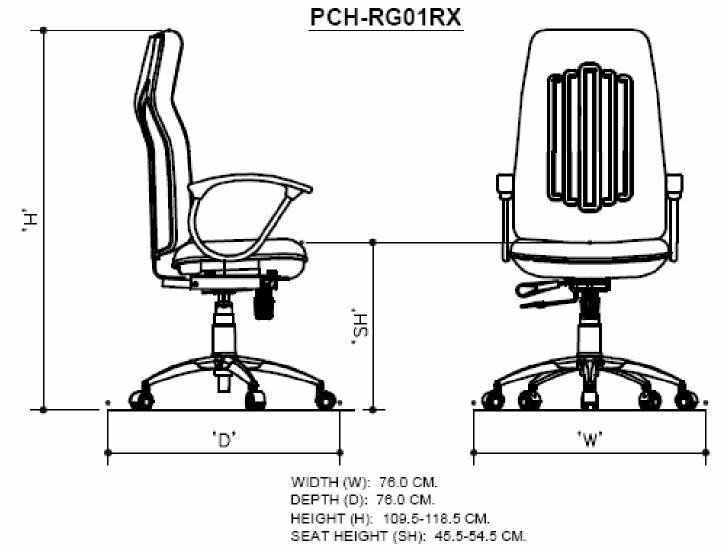
- Ergonomically designed seat and back for user comfort and proper lumbar support
- Synchronous tilt mechanism with upright locking
- Leatherite in situ moulded foam with inbuilt graphics
- Chrome plated arm rest with PU top
- Chrome plated pedestal
- Easy maintenance for due to leatherite upholstery



### Application Area

- Desk chairs for Senior level Executives
- Conference Room Seating
- Visitor seating in public areas

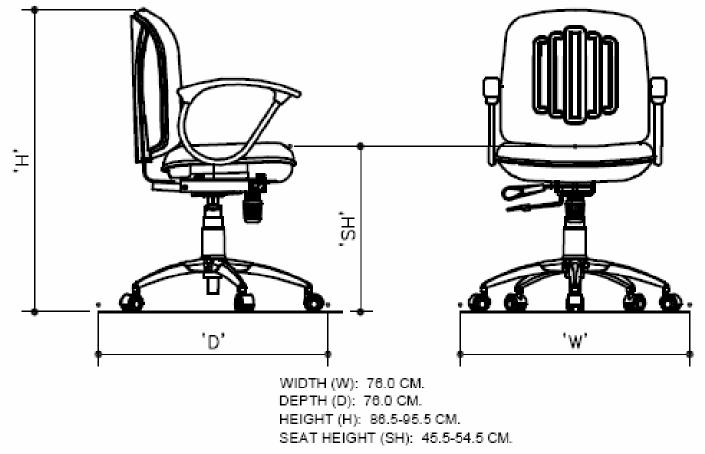




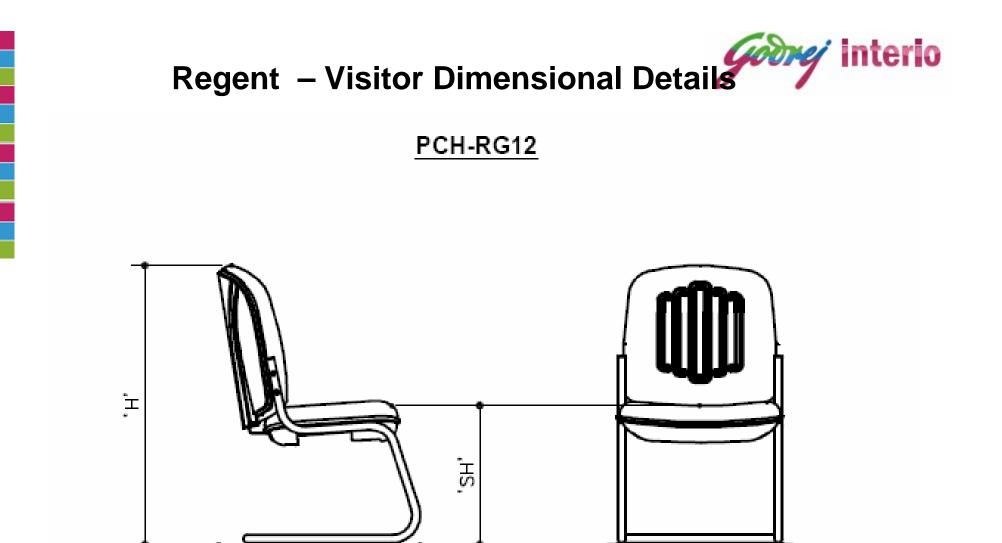
THESE DIMENSIONS ARE PRODUCT OUT TO OUT DIMENSIONS & VARIATIONS WITHIN ±1.0 CM. ARE NORMAL



PCH-RG02R



THESE DIMENSIONS ARE PRODUCT OUT TO OUT DIMENSIONS & VARIATIONS WITHIN ±1.0 CM. ARE NORMAL



HEIGHT (H): 83.0 CM. SEAT HEIGHT (SH): 46.5 CM.

WIDTH (W): 53.0 CM. DEPTH (D): 63.0 CM. 'W'

'D'

THESE DIMENSIONS ARE PRODUCT OUT TO OUT DIMENSIONS & VARIATIONS WITHIN ±1.0 CM. ARE NORMAL







Upholstery in Leatherite enhances the aesthetics and easy cleaning







• ABS cover for Back and Injection Moulded PP cover for Seat adds to the aesthetics of the chair by providing a neat exterior finish.

**REGENT – FEATURES** 







• Waterfall seat edge increases area of contact between body and seat Reducing pressure on lower thighs and improving blood circulation







• Seat Height Adjustment to personalize seating height ... Range 455~545 mm







• In built "S" curve lumber to support spine for Comfortable seating







•Centre Synchronous Tilt Mechanism with single position locking enable Ergonomic Seating Comfort.





•Arm Rest with PU Top suit every posture and give good support to arms for enhanced seating posture. Chrome element in arms adds Grace.







• Tilt Tension Control to achieve appropriate reclining resistance






• Chrome Finish base complements the aesthetics of the chair





• Upholstery Colour Options in Leatherite Only





Black Stone 13R

Deep Brown 15R

•The colours shown in this PDF are only for reference.

•Refer our standard shade card of seating - Synthetic Leather for colours